



Disclaimer

We have prepared this document solely for informational purposes. You should not definitively rely upon it or use it to form the definitive basis for any decision, contract, commitment or action whatsoever, with respect to any proposed transaction or otherwise. You and your directors, officers, employees, agents and affiliates must hold this document and any oral information provided in connection with this document in strict confidence and may not communicate, reproduce, distribute or disclose it to any other person, or refer to it publicly, in whole or in part at any time except with our prior written consent. If you are not the intended recipient of this document, please delete and destroy all copies immediately.

We have prepared this document and the analyses contained in it based, in part, on certain assumptions and information obtained by the directors, officers, employees, agents, affiliates and/or from other sources. We and our affiliates and our and their respective officers, employees and agents expressly disclaim any and all liability which may be based on this document and any errors therein or omissions therefrom. Neither we nor any of our affiliates, or our or their respective officers, employees or agents, make any representation or warranty, express or implied, that any transaction has been or may be effected on the terms or in the manner stated in this document, or as to the achievement or reasonableness of future projections, management targets, estimates, prospects or returns, if any. Any views or terms contained herein are preliminary only, and are based on financial, economic, market and other conditions prevailing as of the date of this document and are therefore subject to change. We undertake no obligation or responsibility to update any of the information contained in this document. Past performance does not guarantee or predict future performance.

This document and the information contained herein do not constitute an offer to sell or the solicitation of an offer to buy any security, commodity or instrument or related derivative, nor do they constitute an offer or commitment to lend, syndicate or arrange a financing, underwrite or purchase or act as an agent or advisor or in any other capacity with respect to any transaction, or commit capital, or to participate in any trading strategies, and do not constitute legal, regulatory, accounting or tax advice to the recipient. We recommend that the recipient seek independent third party legal, regulatory, accounting and tax advice regarding the contents of this document. This document does not constitute and should not be considered as any form of financial opinion or recommendation by us or any of our affiliates.

Notwithstanding anything herein to the contrary, each recipient hereof (and their employees, representatives, and other agents) may disclose to any and all persons, without limitation of any kind from the commencement of discussions, the U.S. federal and state income tax treatment and tax structure of the proposed transaction and all materials of any kind (including opinions or other tax analyses) that are provided relating to the tax treatment and tax structure. For this purpose, "tax structure" is limited to facts relevant to the U.S. federal and state income tax treatment of the proposed transaction and does not include information relating to the identity of the parties, their affiliates, agents or advisors.

This document is provided by Terna Energy ABETE, you must contact Terna Energy ABETE regarding this document or any of the information contained herein.



9M 2023 Highlights

Strong performance in 3Q following normalisation of wind conditions and increased capacity allows to recover slow start of the year – 3Q adj.EBITDA+50.9% y-o-y // 9M adj.EBITDA € 124.5m (-1.6% y-o-y)

Key Highlights

- Installed capacity at 1.2 GW post Kafireas completion (vs. 0.9GW in end-2022)
- Normalised wind conditions for August and September along with increased effective capacity drive generation higher, allowing to recover from slow start of the year
- Further acceleration expected in 4Q as Kafireas now operates with full capacity
- ~2.5GW of projects operating, under construction or ready to build phase

Key Financials

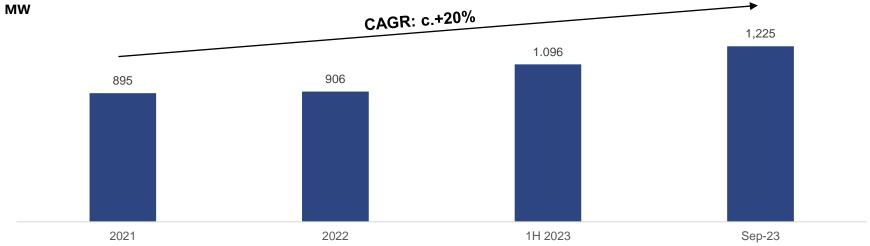
- 3Q Group revenues increase by 43.1% y-o-y to € 90.3m // adj.EBITDA +50.9% y-o-y € 49.8m
 - oGroup Load Factor 3Q 2023 at 29.6% (vs. 29.2% in 3Q 2022) Power generation +28.4% y-o-y
- 9M Group revenues increase by 7.8% y-o-y to € 235.9m // adj. EBITDA at 124.5m, -1.6% y-o-y
 - oGroup Load Factor 9M 2023 at 27.9% (vs. 31.1% in 9M 2022) Power generation +2.3% y-o-y
- Group adj. Net Profit 3Q € 18.0m (+87.5% y-o-y) // 9M € 41.9m (-21.2% y-o-y)
- Operating CF 9M 2023 at € 113.9m // € 58.9m of OCF in 3Q 2023
- Capex at € 178m during the 9M period for Kafireas and Amfilochia
- Net debt at € 844.4m (vs. € 669.3m in Dec'22) with leverage (Net Debt/adj.EBITDA) at 5.2x



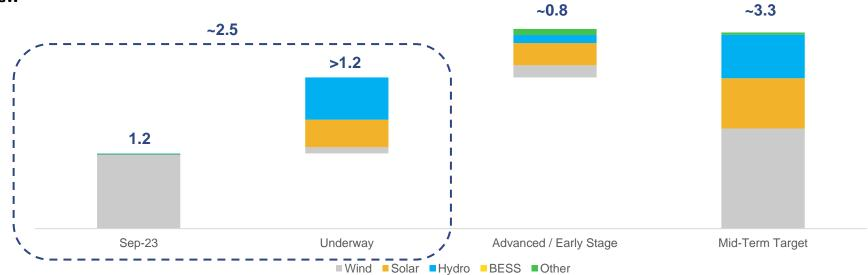
Growing Asset Base

Installed capacity increases to 1.2GW while under construction/RTB exceed 1.2GW

Operating capacity



Installed capacity outlook GW





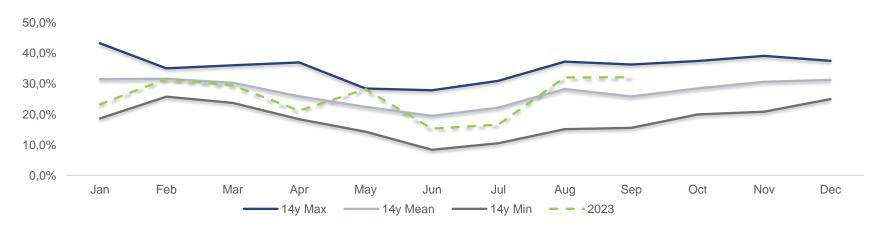
Operating Performance Overview

Wind conditions in 3Q 2023 recover to normalised levels and along with increased effective capacity drive generation volumes sharply higher, recovering the slow 1H 2023 performance

Portfolio load factor per country



2023 Load factor vs. long-term average⁽¹⁾



(1) Average for a representative sample of assets for the period 2008-22



Financial Performance by Business Segment

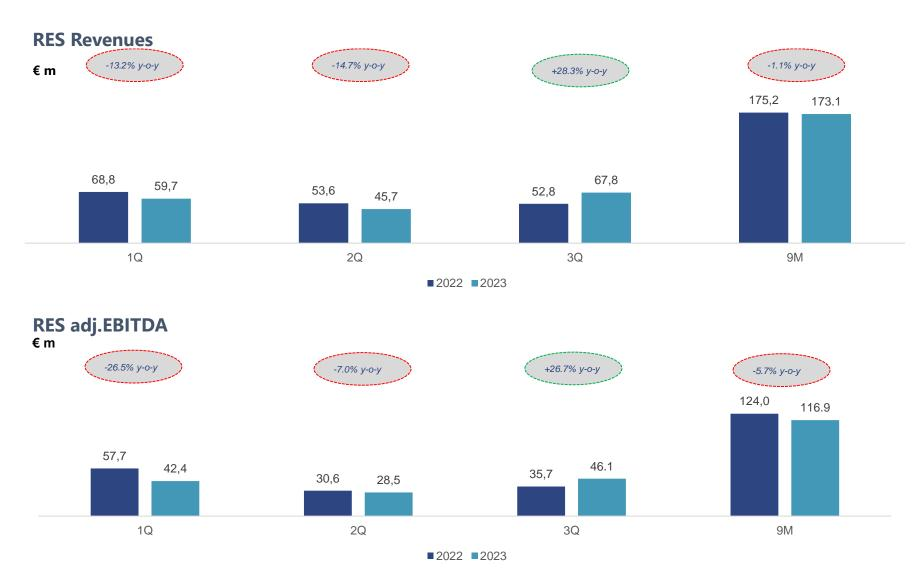
Increased RES production in 3Q drives revenues and profitability higher – Increased contribution from Waste Management and Construction

m	3Q 2022	3Q 2023	у-о-у
Group revenues	63.0	90.2	43.1%
RES	52.8	67.8	28.3%
Waste Management	2.8	5.1	80.9%
E-Ticket	3.2	3.3	5.1%
Construction	4.3	14.1	225.9%
Group adj. EBITDA	33.0	49.8	50.9%
RES	35.7	46.1	26.7%
Waste Management	0.8	1.2	44.6%
E-Ticket	0.3	1.5	449.5%
Construction	-3.8	1.0	n.m.
Group adj. EBITDA margin	52.3%	55.2%	
RES segment adj. EBITDA margin	67.5%	67.8%	
Group adj. Net Profit	9.6	18.0	+87.5%



Financial Performance - RES Segment

Strong performance in 3Q following wind conditions normalization (for August & September) and increased effective capacity (Kafireas only partially in operation during 3Q) allow recovery of slow 1H 2023 - Further acceleration expected as Kafireas enters full operation in 4Q 2023 and wind conditions remain supportive



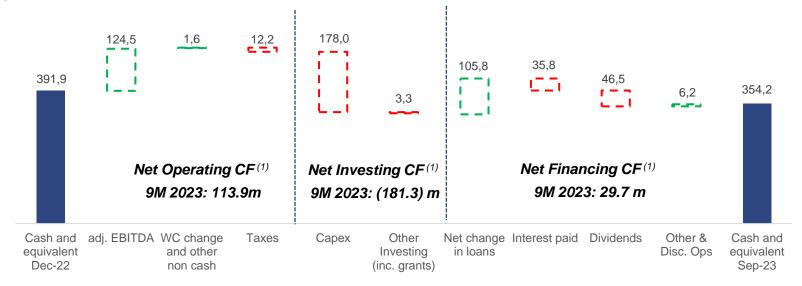


Cash Flow

Strong operating cash flow generation continues, supporting the investment program and shareholder returns

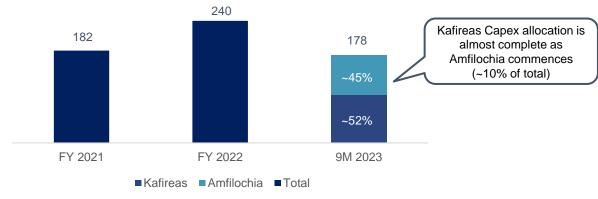
Cash flow bridge

€m



Capex⁽¹⁾

€m



Notes:

1. From continued operations

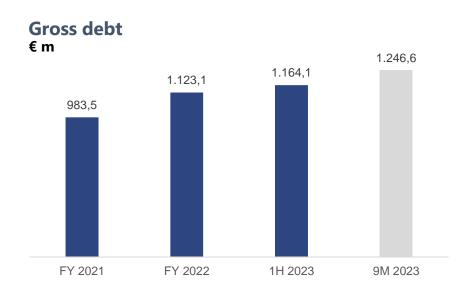


Balance Sheet Highlights

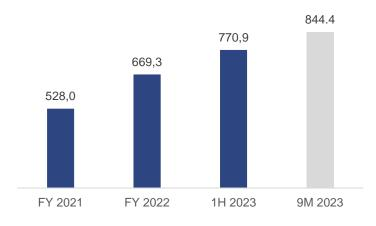
Healthy leverage and liquidity to sustain investment plans

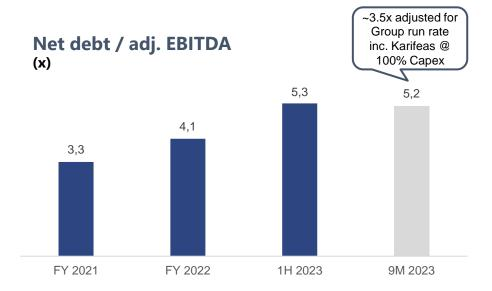






Net Debt € m





lotes: 1. Does not include restricted cash.



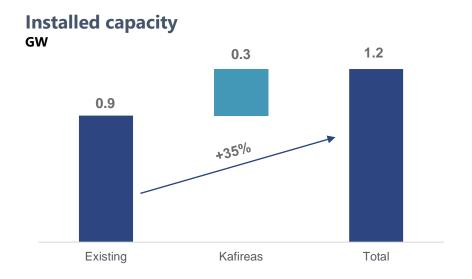


Terna Energy Unique Investment Proposition

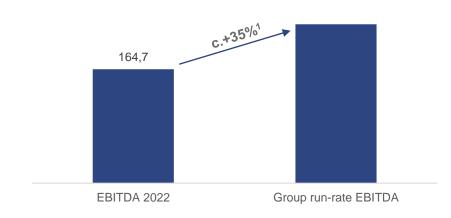
Portfolio Update

The "Kafireas" Effect

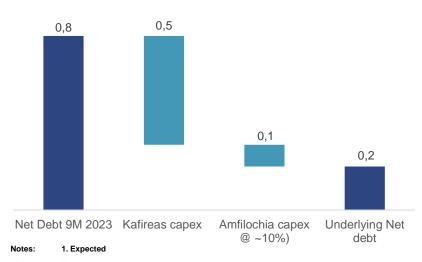
Commissioning of Kafireas project is an important milestone for the Group's growth



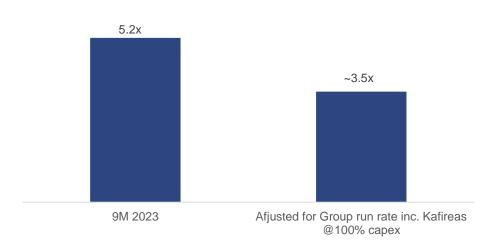








Net debt / adj. EBITDA (x)



Portfolio Overview (I)

- Leading Renewable Energy Company in Greece, with Established Presence in Poland and Bulgaria
- Large operating asset base located at the most favourable locations in the respective countries
- Young fleet with substantial remaining contracted PPA lifetime

Key Figures



Countries
with Presence



1.2 GW
Total Installed
Capacity



~7 Years Weighted Average Asset Life



>15 Years Weighted Average Remaining PPA Lifetime

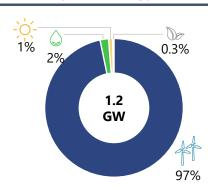


4.2%
Effective Cost
of Debt

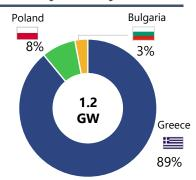


74% Non-Recourse Debt of Total Debt

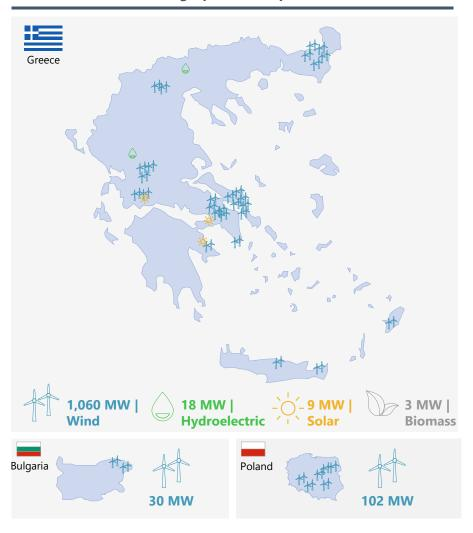
Capacity Breakdown by Technology



Capacity Breakdown by Country



Geographical Footprint

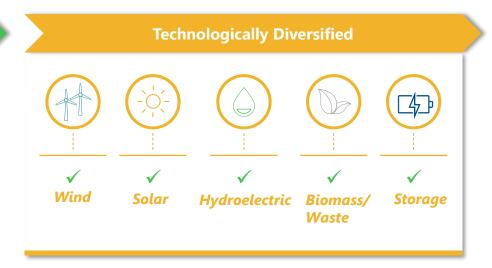


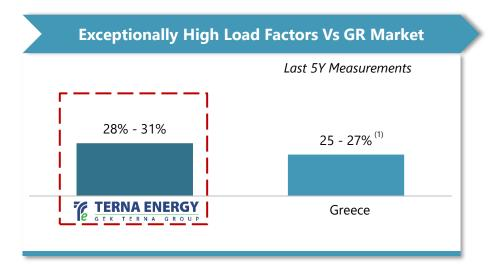


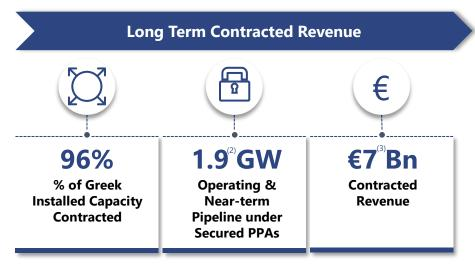
Portfolio Overview (II)

- High quality, diversified and complementary portfolio
- Substantial long-term, secured and predictable cash-flow

Largest Portfolio In The Greek Market Largest Portfolio In The Greek Market Largest Portfolio In The Greek Market 11 GW Projects at various stages









Market Backdrop - Outlook

Market backdrop

Capex costs

- o PV remain on a downward trend since the beginning of the year
- Wind stabilized

Corporate PPAs

- Strong demand by energy intensive consumers in Greece and abroad
- o Prices showing signs of stabilization at current, healthy levels

Licensing

- o Early signs of pick-up in pace by authorities
- Support at EU level to accelerate

Attractive value creation opportunities for good quality projects

TERNA Energy Outlook

- Wind conditions were weak during the first 7 months of the year. There has been a normalization over the recent months and along with increased effective capacity should allow to at least recover the slow start of the year Further acceleration expected in 2024 given increased effective capacity
- >550MW of new projects (mostly PV) to start construction in Greece and SE Europe within the next few months - Sizable part of new capacity already under advanced discussion with third parties for corporate PPAs
- Strict commitment to targeted return levels Focusing on highly value added projects
- Closely monitoring market / regulatory backdrop to optimise and further accelerate the realisation of our large pipeline





Appendix

Group Income Statement

€m	9M 2022	9M 2023
Revenue	218.9	235.9
Cost of sales	(109.8)	(127.9)
Gross profit	109.1	108.0
Administrative & distribution expenses	(41.3)	(24.4)
Research and development	(4.7)	(5.4)
Other income, net	12.0	8.0
Operating profit	75.1	86.2
Financial expenses, net	(24.3)	(31.6)
ЕВТ	50.8	54.6
Income tax expense	(18.4)	(13.9)
Net Profit	32.4	40.7
Discontinued ops	18.7	0.0
Net Profit from continued & discontinued ops	51.1	40.7
EBITDA	105.6	123.6
adj. EBITDA ⁽¹⁾	126.5	124.5
adj. Net Profit ⁽¹⁾ from continued & discontinued ops	71.9	41.9



ESG

Sustainability Development Report 2022

Available now here





ESG – Key Performance Index 2022

Available now here





Investors Contacts

Argyris Gkonis, IR Officer

agkonis@terna-energy.com

+30 210 6968499

Investor Relations Desk

ir.ternaenergy@terna-energy.com

+30 210 6968457

85 Mesogeion, 11526 Athens, GREECE

T. +30 210 6968300 **F.** +30 210 6968096 **E.** info@terna-energy.com

www.terna-energy.com